

Urban - 30H x 36W Frameless Medicine Cabinet

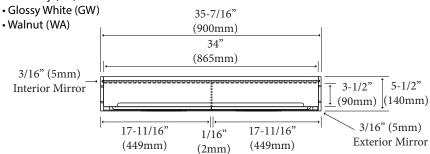
Specification & Installation Guide

Features

- •Wall hung 30"H x 36"W frameless medicine cabinet.
- •Exterior and Interior Mirrors
- •Cabinet size (x2): 29-15/16"(760mm)H x 5-1/2"(140mm)D x 35-7/16"(900mm)W
- •Mirror size: 29-15/16"(760mm)H x 17-11/16"(449mm)W
- Furniture grade plywood layered with solid wood veneer and protected with several coats of polyurethane.
- Matching finish inside out
- •Two soft-close doors with adjustable European Hardware.
- •Four adjustable glass shelves
- •Round magnifying mirror included
- Non-handed: Can be installed right or left hand.

Colors/Finishes

· Ash Grey (AG)

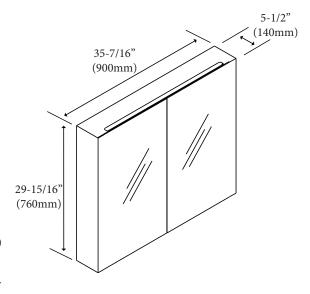


Package Dimension

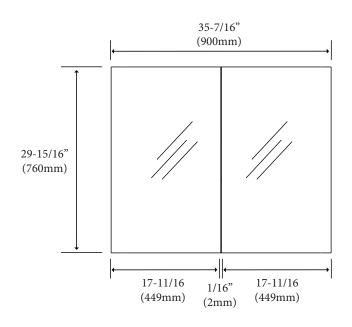
38-12/16" x 8-4/16" x 32-11/16"

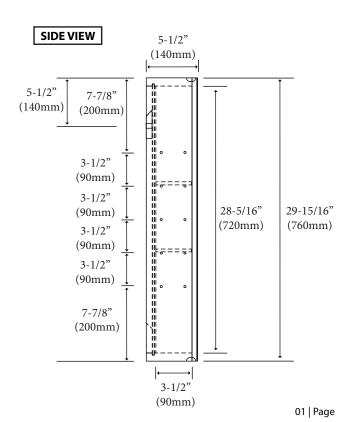
Gross Weight

71.83lbs/32.65kgs



FRONT VIEW





All Rights Reserved - 2014

For clarification, please contact Madeli Customer Care at (800)-819-6988 or (305)-718-8817 Ext. 1

All dimensions are approximate and subject to standard tolerance. Specifications subject to change without prior notice.

Madeli, USA LLC | 8800 NW 13 Ter., Bldg. 103 | Miami , FL 33172 | madeli.cor Tel: 305-718-8817 | Fax: 305-718-8477 | Toll Free: 1-800-819-6988

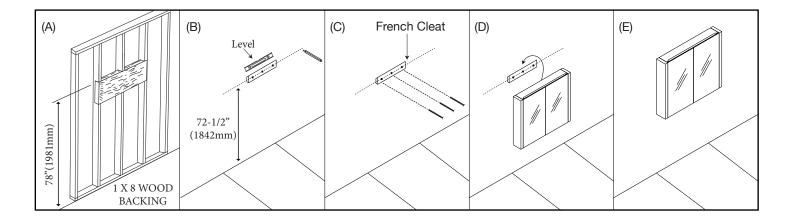


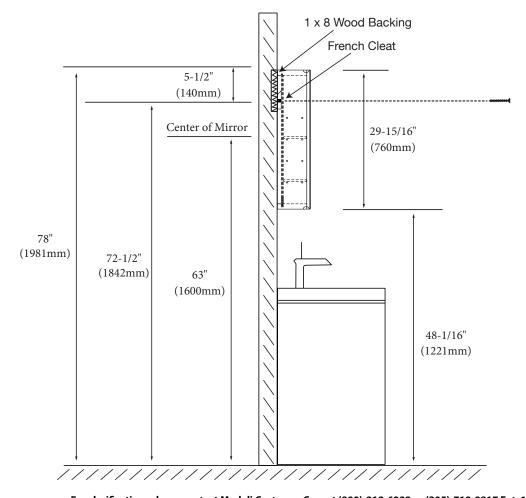
Urban - 30H x 36W Frameless Medicine Cabinet

Specification & Installation Guide

TYPICAL INSTALLATION

The typical dimensions shown reflect a medicine cabinet height of 78" (1981mm). If alternate heights are desired, adjust the height of the backing material and of the French Cleat.





02 | Page

For clarification, please contact Madeli Customer Care at (800)-819-6988 or (305)-718-8817 Ext. 1

All dimensions are approximate and subject to standard tolerance. Specifications subject to change without prior notice.