

### **Urban - 30H x 12W Frameless Medicine Cabinet**

## Specification & Installation Guide

#### **Features**

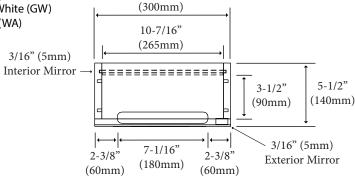
- •Wall hung 30"H x 12"W frameless medicine cabinet.
- •Exterior and Interior Mirrors
- •Cabinet size: 29-15/16"(760mm)H x 5-1/2"(140mm)D x 11-13/16"(300mm)W
- •Mirror size: : 29-15/16"(760mm)H x 11-13/16"(300mm)W
- Furniture grade plywood layered with solid wood veneer and protected with several coats of polyurethane.
- Matching finish inside out
- •One soft-close door with adjustable European Hardware
- •Two adjustable glass shelves
- •Non-handed. Can be installed right or left hand

#### **Colors/Finishes**

· Ash Grey (AG)

• Glossy White (GW)

· Walnut (WA)



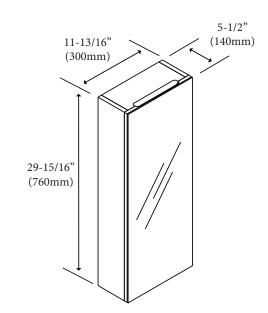
11-13/16"

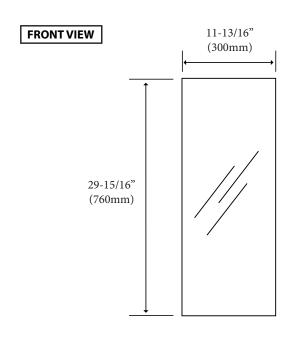
#### **Package Dimension**

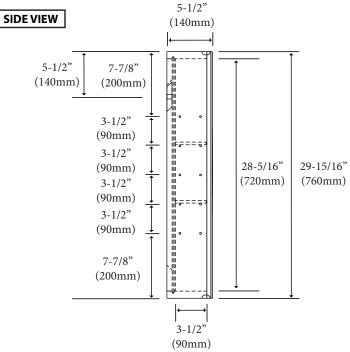
14-9/16" x 8-4/16" x 32-11/16"

#### **Gross Weight**

27.61lbs/12.55kgs







01 | Page

All Rights Reserved - 2014

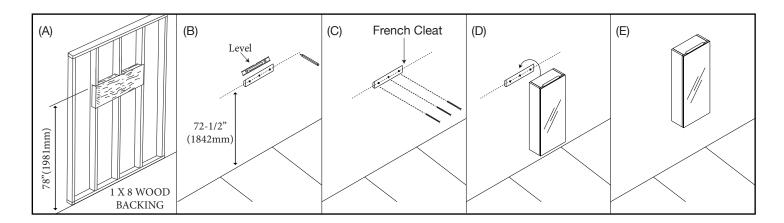
For clarification, please contact Madeli Customer Care at (800)-819-6988 or (305)-718-8817 Ext. 1 All dimensions are approximate and subject to standard tolerance. Specifications subject to change without prior notice.

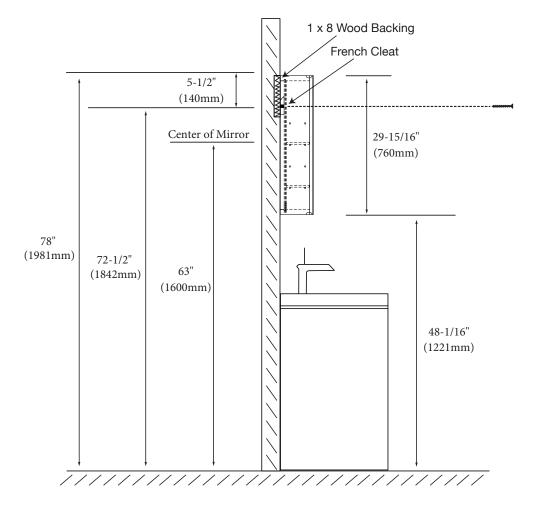


# **Urban - 30H x 12W Frameless Medicine Cabinet** Specification & Installation Guide

#### **TYPICAL INSTALLATION**

The typical dimensions shown reflect a medicine cabinet height of 78" (1981mm). If alternate heights are desired, adjust the height of the backing material and of the French Cleat.





02 | Page

For clarification, please contact Madeli Customer Care at (800)-819-6988 or (305)-718-8817 Ext. 1

All dimensions are approximate and subject to standard tolerance. Specifications subject to change without prior notice.