



Specifications and Installation Guide

B855-Renaissance

Wall Hung Vanity Collection

Models

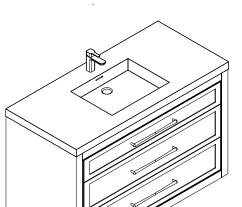
• B855-48C-002-XX

B855-24-002-XX
 B855-30-002-XX
 B855-36-002-XX
 B855-60C-002-XX
 B855-60D-002-XX
 B855-42-002-XX
 B855-72D-002-XX

B865-Vision

Free Standing Vanity Collection

B865-24-001-XX
 B865-30-001-XX
 B865-36-001-XX
 B865-36-001-XX
 B865-60D-001-XX
 B865-42-001-XX
 B865-72D-001-XX
 B865-48C-001-XX



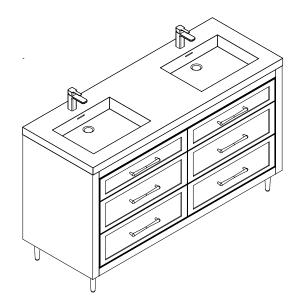


Table of Contents

	Page / Page
Specifications 24/30/36/42/48C	2
Specifications 48D	3
Specifications 60C	4
Specifications 60D/72D	5
Typical Installation: Wall Hung/B855-Renaissance	6
Installation Steps: Wall Hung/B855-Renaissance	7-8
Feet/Base Installation: Free Standing/B865-Vision	9
Typical Installation: Free Standing/B865-Vision	10

For clarification, please contact Madeli Customer Care at (800) 819-6988 Ext.1 or service@madeli.com

Pour plus de précisions, veuillez contacter le service client Madeli au (800) 819-6988 Ext.1 ou service@madeli.com



Renaissance/Vision - 24"/30"/36"/42"/48" - Single Bowl

Cabinet Specifications

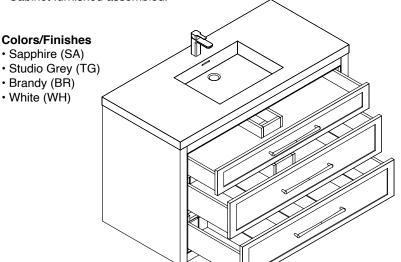
Features

- · Renaissance-Wall hung vanity or Vision-Free Standing Vanity
- · Bathroom Furniture grade plywood layered with solid wood veneer protected by polyurethane or finished with premium polyurethane solid color paints
- · Matching finish inside out
- Three fully adjustable drawers with full-extension soft-close European hardware.
- · Middle and Bottom drawers include adjustable tempered glass dividers
- · Handle/Inlay/Feet finish options: polished chrome (PC), brushed nickel (BN), polished nickel (PN), matte black (MB) and satin brass (SB)

· Cabinet furnished assembled.

Colors/Finishes · Sapphire (SA)

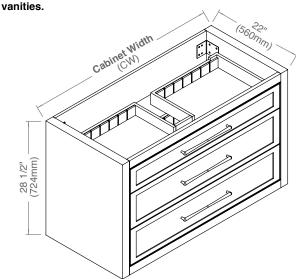
· Brandy (BR) • White (WH)



Top/Basin options

- · Glass countertop with above-counter ceramic basin.
- · Glossy White X-Stone 2"H top/basin
- Glossy White X-Stone 4-1/2" H Trough sink
- X-Stone 3/4"H countertop no holes. To be field drilled.
- X-Stone 3/4"H countertop with above-counter ceramic basin
- · Quartzstone 3"H countertop with undermount ceramic basin

NOTE: All 3/4" countertops with undermount sinks including Madeli's Quartzstone QST2208 collection and CB-2015 cannot be used on the Villa-B850 & Estate-B860



SIDE VIEW

TOP VIEW 4" (103mm) Sink Clearance Height 7 7/8" Sink Clearance Width (200mm) (SCW) 102mm) 28 1/2" 6 15 3/8" (390mm) (724mm) (152mm) 4 3/4 14 3/4" (374mm) (560mm) 17 3/8 6 (152mm) 5 7/8 Handle Length (HL)

MODEL	CW	SCW HL (C.C.) Package Dimensions		Weight	
B855/B865-24-00X-XX	23 5/8" (600mm)	14" (356mm)	8" (203mm)	28"(711) x 26"(660) x 33"(838)	110 lbs / 50 Kgs
B855/B865-30-00X-XX	29 5/8" (753mm)	20" (509mm)	8" (203mm)	34"(864) x 26"(660) x 33"(838)	130 lbs / 59 Kgs
B855/B865-36-00X-XX	35 5/8" (905mm)	26" (661mm)	11" (279mm)	40"(1016) x 26"(660) x 33"(838)	145 lbs / 66 Kgs
B855/B865-42-00X-XX	41 5/8" (1058mm)	32" (814mm)	11" (279mm)	46"(1168) x 26"(660) x 33"(838)	165 lbs / 75 Kgs
B855/B865-48C-00X-XX	47 5/8" (1210mm)	38" (966mm)	13" (330mm)	52"(1321) x 26"(660) x 33"(838)	172 lbs / 78 Kgs

For clarification, please contact Madeli Customer Care at (800) 819-6988 Ext.1 or service@madeli.com All dimensions are approximate and subject to standard tolerance. Specifications subject to change without prior notice. 02 | Page



Renaissance/Vision - 48" - Double Bowl

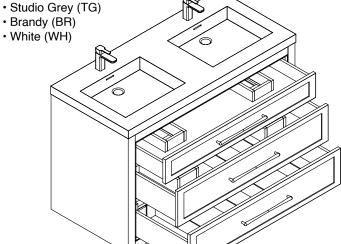
Cabinet Specifications

Features

- · Renaissance-Wall hung vanity or Vision-Free Standing Vanity
- · Bathroom Furniture grade plywood layered with solid wood veneer protected by polyurethane or finished with premium polyurethane solid color paints
- · Matching finish inside out
- Three fully adjustable drawers with full-extension soft-close European hardware.
- · Middle and Bottom drawers include adjustable tempered glass dividers
- · Handle/Inlay/Feet finish options: polished chrome (PC), brushed nickel (BN), polished nickel (PN), matte black (MB) and satin brass (SB)
- · Cabinet furnished assembled.

Colors/Finishes

- Sapphire (SA)



Top/Basin options

- · Glass countertop with above-counter ceramic basin.
- · Glossy White X-Stone 2"H top/basin
- Glossy White X-Stone 4-1/2" H Trough sink
- X-Stone 3/4"H countertop no holes. To be field drilled.
- X-Stone 3/4"H countertop with above-counter ceramic basin
- Quartzstone 3"H countertop with undermount ceramic basin

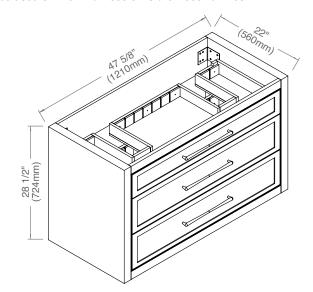
Package Dimensions

52"(1321mm) x 26"(660mm) x 36"(914mm)

Weight

172 lbs / 78 kgs.

NOTE: All 3/4" countertops with undermount sinks including Madeli's Quartzstone QST2208 collection and CB-2015 cannot be used on the Villa-B850 & Estate-B860 vanities.



SIDE VIEW

TOP VIEW 4" (103mm) Sink Clearance Height 7 7/8" 11 3/8" (200mm) (288mm) (102mm) 38"(966mm) 4 3/8" (111mm) Sink Clearance Width 28 1/2' 6 (724mm) (152mm) 14 3/4" (374mm) 15 3/8" (390mm) 43/4" 120mm (560mm) 17 3/8' (440mm) (152mm) 5 7/8" 13" (330mm)

For clarification, please contact Madeli Customer Care at (800) 819-6988 Ext.1 or service@madeli.com All dimensions are approximate and subject to standard tolerance. Specifications subject to change without prior notice. 03 l Page



Renaissance/Vision - 60" Single Bowl

Cabinet Specifications

Features

- · Renaissance-Wall hung vanity or Vision-Free Standing Vanity
- Bathroom Furniture grade plywood layered with solid wood veneer protected by polyurethane or finished with premium polyurethane solid color paints
- · Matching finish inside out
- Six fully adjustable drawers with full-extension soft-close European hardware.
- · Middle and Bottom drawers include adjustable tempered glass dividers
- Handle/Inlay/Feet finish options: polished chrome (PC), brushed nickel (BN), polished nickel (PN), matte black (MB) and satin brass (SB)
- · Cabinet furnished assembled.

Top/Basin options

- · Glass countertop with above-counter ceramic basin.
- · Glossy White X-Stone 2"H top/basin
- Glossy White X-Stone 4-1/2" H Trough sink
- X-Stone 3/4"H countertop no holes. To be field drilled.
- X-Stone 3/4"H countertop with above-counter ceramic basin
- Quartzstone 3"H countertop with undermount ceramic basin

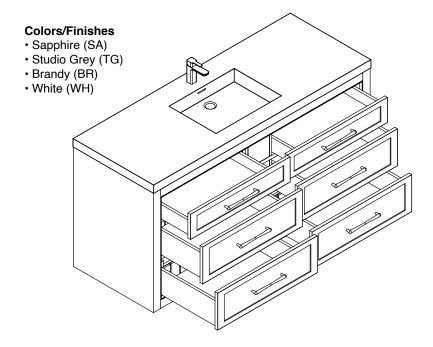
Package Dimensions

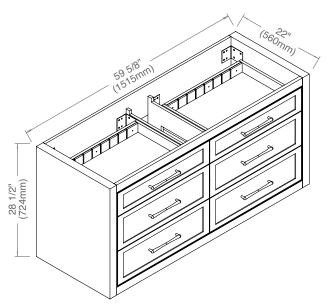
64"(1625mm) x 26"(660mm) x 36"(914mm)

Weight

238 lbs / 108 kgs.

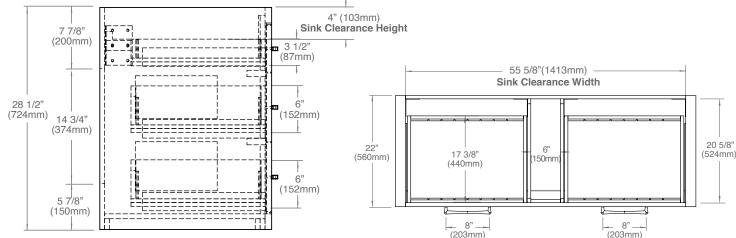
NOTE: All 3/4" countertops with undermount sinks including Madeli's Quartzstone QST2208 collection and CB-2015 cannot be used on the Villa-B850 & Estate-B860 vanities.





SIDE VIEW

TOP VIEW



For clarification, please contact Madeli Customer Care at (800) 819-6988 Ext.1 or service@madeli.com
All dimensions are approximate and subject to standard tolerance. Specifications subject to change without prior notice.

04 I Page



Renaissance/Vision - 60"/72" Double Bowl

Cabinet Specifications

Features

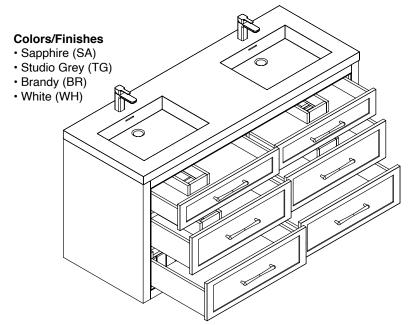
- · Renaissance-Wall hung vanity or Vision-Free Standing Vanity
- Bathroom Furniture grade plywood layered with solid wood veneer protected by polyurethane or finished with premium polyurethane solid color paints
- · Matching finish inside out
- Six fully adjustable drawers with full-extension soft-close European hardware.
- · Middle and Bottom drawers include adjustable tempered glass dividers
- Handle/Inlay/Feet finish options: polished chrome (PC), brushed nickel (BN), polished nickel (PN), matte black (MB) and satin brass (SB)
- · Cabinet furnished assembled.

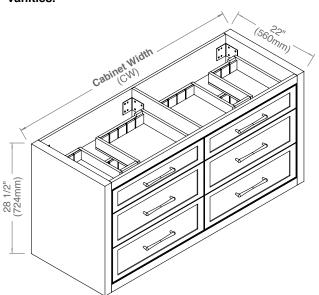
Top/Basin options

TOP VIEW

- · Glass countertop with above-counter ceramic basin.
- · Glossy White X-Stone 2"H top/basin
- Glossy White X-Stone 4-1/2" H Trough sink
- X-Stone 3/4"H countertop no holes. To be field drilled.
- X-Stone 3/4"H countertop with above-counter ceramic basin
- · Quartzstone 3"H countertop with undermount ceramic basin

NOTE: All 3/4" countertops with undermount sinks including Madeli's Quartzstone QST2208 collection and CB-2015 cannot be used on the Villa-B850 & Estate-B860 vanities.





SIDE VIEW

4" (103mm) Center of Sink Sink Clearance Height 7 7/8 3 1/2 Sink Sink (87mm) Clearance Width Clearance Width (SCW) (SCW) 28 1/2' 6 (724mm) (152mm) 14 3/4" 15 5/8" (374mm) (390mm) 22 (560mm) (440mm) (152mm) 5 7/8" (150mm) Handle_ Handle_ Length (HL) Length (HL)

MODEL	CW	CS	SCW	HL	Package Dimensions	Weight
B855/B865-60D-00X-XX	59 5/8"(1515mm)	13"(328mm)	22 1/16"(561mm)	8" (203mm)	64"(1626) x 26"(660) x 33"(838)	238 lbs / 108 Kgs
B855/B865-72D-00X-XX	71 5/8"(1820mm)	14 1/2"(368mm)	28 1/16"(714mm)	11" (279mm)	76"(1930) x 26"(660) x 33"(838)	280 lbs / 128 Kgs

For clarification, please contact Madeli Customer Care at (800) 819-6988 Ext.1 or service@madeli.com

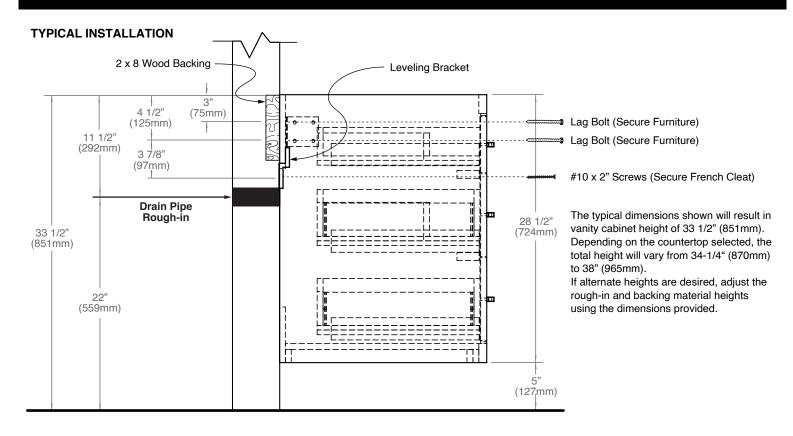
All dimensions are approximate and subject to standard tolerance. Specifications subject to change without prior notice.

05 | Page

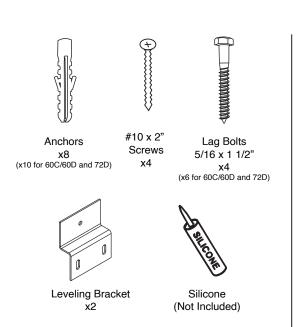


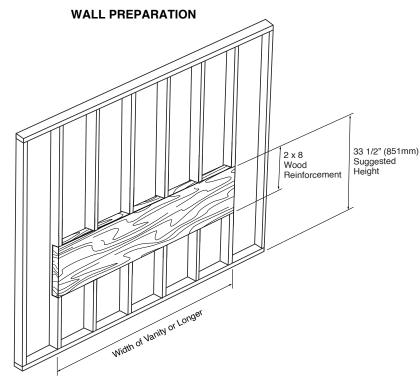
Renaissance - WALL HUNG VANITY

Installation Guide









For clarification, please contact Madeli Customer Care at (800) 819-6988 Ext.1 or service@madeli.com
All dimensions are approximate and subject to standard tolerance. Specifications subject to change without prior notice.

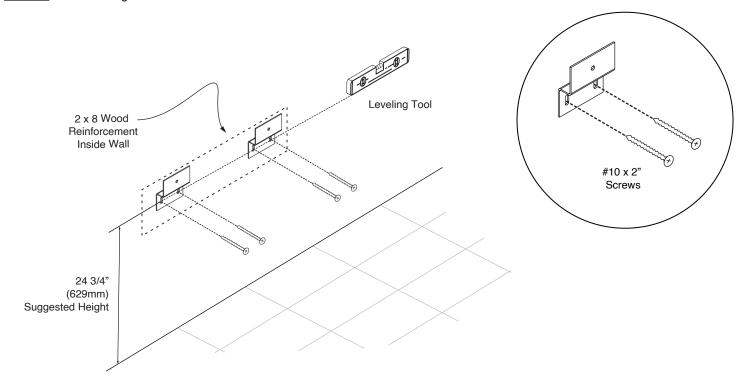
06 I Page



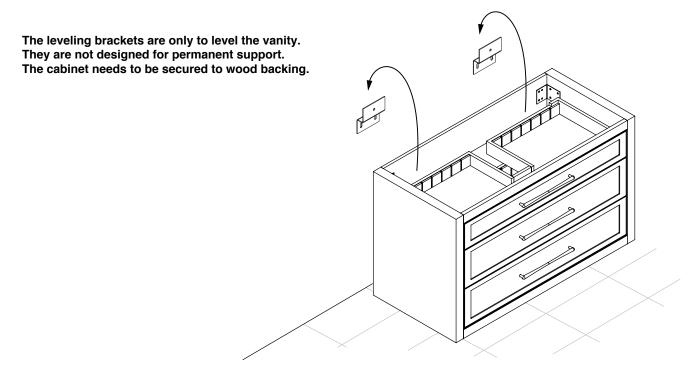
Renaissance - WALL HUNG VANITY

Installation Guide

STEP 1: Install leveling brackets



STEP 2: Place vanity on leveling bracket.



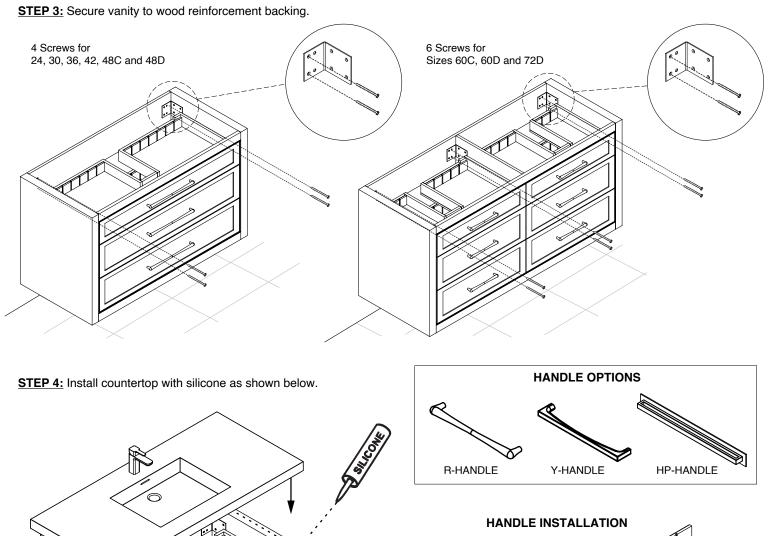
For clarification, please contact Madeli Customer Care at (800) 819-6988 Ext.1 or service@madeli.com
All dimensions are approximate and subject to standard tolerance. Specifications subject to change without prior notice.

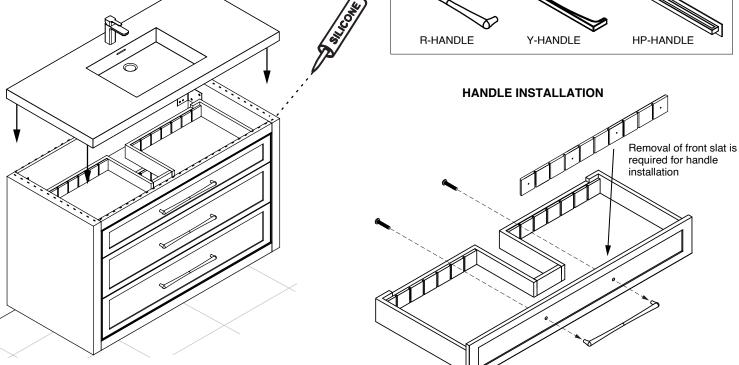
07 I Page



Renaissance - WALL HUNG VANITY

Installation Guide





Madeli, USA LLC I madeli.com I 9710 NW 110th Ave., Suite 1, Miami, FL 33178 I Toll Free: 1-800-819-6988

For clarification, please contact Madeli Customer Care at (800) 819-6988 Ext.1 or service@madeli.com

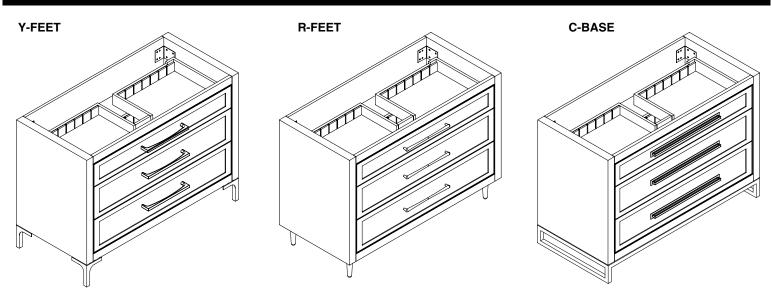
All dimensions are approximate and subject to standard tolerance. Specifications subject to change without prior notice.

08 l Page



Vision - FREE STANDING VANITY

Feet/Base Installation

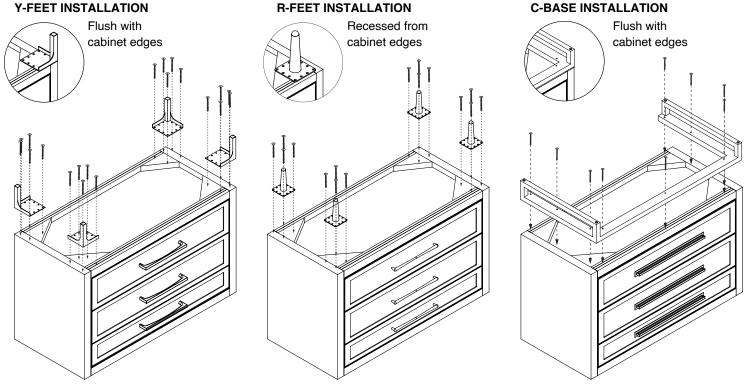


FEET/BASE INSTALLATION

- 1. Flip cabinet in the upside down position.
- 2. Mark screw locations using legs/base as template.
- 3. Pre-drill holes with 5/64", 3/32" or 7/64" drill bit about 1/2" deep.
- 4. Using provided screws, fix legs/base to cabinet as shown below.

 If using a regular battery drill, set clutch to minimum and increase setting as needed.

DO NOT OVER TIGHTEN THE SCREWS. DOING SO WILL SPLIT THE WOOD SIDE PANEL.



For clarification, please contact Madeli Customer Care at (800) 819-6988 Ext.1 or service@madeli.com
All dimensions are approximate and subject to standard tolerance. Specifications subject to change without prior notice.

09 l Page



Vision - FREE STANDING VANITY

Installation Guide

