

# **Specifications and Installation Guide**

# B820-Epic

# Wall Hung Vanity Collection

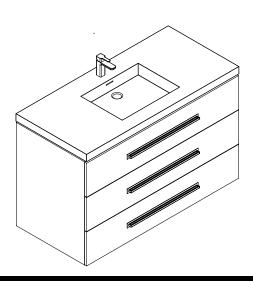
### **Models**

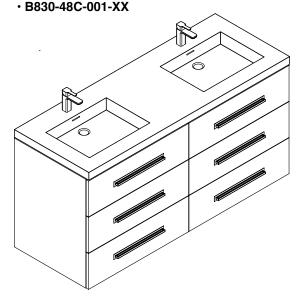
- · B820-24-002-XX • B820-48D-002-XX · B820-30-002-XX • B820-60C-002-XX · B820-36-002-XX • B820-42-002-XX • B820-48C-002-XX
  - B820-60D-002-XX
  - · B820-72D-002-XX

### B830-Icon

# Free Standing Vanity Collection

· B830-24-001-XX • B830-48D-001-XX · B830-30-001-XX · B830-60C-001-XX • B830-36-001-XX • B830-60D-001-XX · B830-42-001-XX · B830-72D-001-XX





### Table of Contents

	Page / Pag
Specifications 24/30/36/42/48C	2
Specifications 48D	3
Specifications 60C	4
Specifications 60D/72D	5
Typical Installation: <b>Wall Hung</b> /B820-24/30/36/42/48C/48D/60D/72D-Epic	6
Typical Installation: <b>Wall Hung</b> /B820-60C-Epic	7
Installation Steps: Wall Hung/B820-Epic	8-9
Feet/Base Installation: Free Standing/B830-Icon	10
Typical Installation: Free Standing/B830-24/30/36/42/48C/48D/60D/72D-Icon	11
Typical Installation: Free Standing/B830-60C-Icon	12

For clarification, please contact Madeli Customer Care at (800) 819-6988 Ext.1 or service@madeli.com Pour plus de précisions, veuillez contacter le service client Madeli au (800) 819-6988 Ext.1 ou service@madeli.com



# Epic/Icon - 24"/30"/36"/42"/48" - Single Bowl

# **Cabinet Specifications**

### **Features**

SIDE VIEW

28"

(712mm)

7 7/8"

(200mm)

13 5/8"

(346mm)

5 7/8"

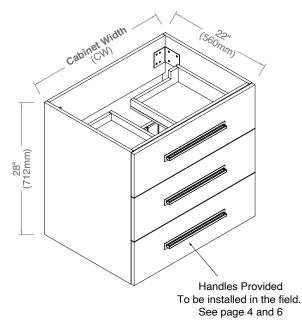
(150mm)

- · Wall hung vanity
- Bathroom Furniture grade plywood layered with solid wood veneer protected by polyurethane or finished with premium polyurethane solid color paints
- · Matching finish inside out
- Three fully adjustable drawers with full-extension soft-close European hardware.
- Middle and Bottom drawers include adjustable tempered glass dividers
- Handle finish options: polished chrome (PC), brushed nickel (BN), polished nickel (PN), matte black (MB) and satin brass (SB)

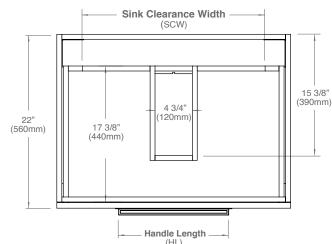
# Colors/Finishes • Sapphire (SA) • Studio Grey (TG) • Walnut (WA) • White (WH)

### Top/Basin options

- White , Soft Grey or White Carrara Quartzstone<sup>™</sup> top & white under mount ceramic basin
- · Glossy White X-Stone top/basin
- Ceramic basin
- · Tempered glass top/basin
- · Glossy or Matte White X-Stone flat countertop



### **TOP VIEW**



MODEL	CW	SCW	HL	Package Dimensions	Weight
B820/B830-24-00X-XX	23 5/8" (600mm)	19" (484mm)	10 5/8" (270mm)	26"(660)x25"(635)x31-5/8"(803)	118 lbs / 54 Kgs
B820/B830-30-00X-XX	29 5/8" (753mm)	23 1/8" (589mm)	14" (355mm)	32"(813)x25"(635)x31-5/8"(803)	136 lbs / 62 Kgs
B820/B830-36-00X-XX	35 5/8" (905mm)	29 1/8" (741mm)	16" (406mm)	38"(965)x25"(635)x31-5/8"(803)	152 lbs / 69 Kgs
B820/B830-42-00X-XX	41 5/8" (1058mm)	35 1/8" (894mm)	19 3/4" (503mm)	44"(1118)x25"(635)x31-5/8"(803)	162 lbs / 74 Kgs
B820/B830-48C-00X-XX	47 5/8" (1210mm)	41 1/8" (1046mm)	21 1/2" (545mm)	50"(1270)x25"(635)x31-5/8"(803)	187 lbs / 85 Kgs

5 7/8" (150mm)

Sink Clearance

Height

(102mm)

6

(152mm)

6

(152mm)

For clarification, please contact Madeli Customer Care at (800) 819-6988 Ext.1 or service@madeli.com

All dimensions are approximate and subject to standard tolerance. Specifications subject to change without prior notice.

02 l Page



# Epic/Icon - 48" - Double Bowl

## **Cabinet Specifications**

### **Features**

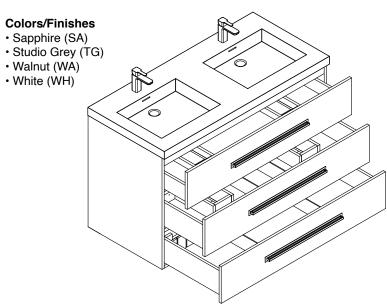
- · Wall hung vanity
- Bathroom Furniture grade plywood layered with solid wood veneer protected by polyurethane or finished with premium polyurethane solid color paints
- · Matching finish inside out
- Three fully adjustable drawers with full-extension soft-close European hardware.
- · Middle and Bottom drawers include adjustable tempered glass dividers
- Handle finish options: polished chrome (PC), brushed nickel (BN), polished nickel (PN), matte black (MB) and satin brass (SB)

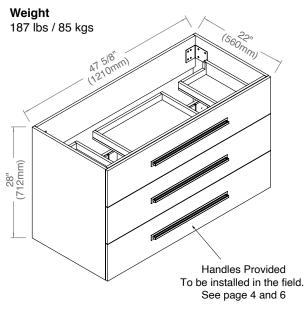
### Top/Basin options

- White , Soft Grey or White Carrara Quartzstone<sup>™</sup> top & white under mount ceramic basin
- · Glossy White X-Stone top/basin
- Ceramic basin
- · Tempered glass top/basin
- · Glossy or Matte White X-Stone flat countertop

### **Package Dimensions**

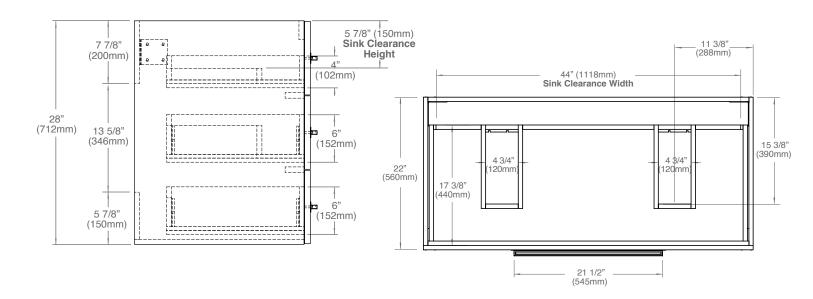
50"(1270mm) x 25"(635) x 31-5/8"(803)





SIDE VIEW

**TOP VIEW** 



For clarification, please contact Madeli Customer Care at (800) 819-6988 Ext.1 or service@madeli.com
All dimensions are approximate and subject to standard tolerance. Specifications subject to change without prior notice.



# Epic/Icon - 60" - Single Bowl

### **Cabinet Specifications**

### **Features**

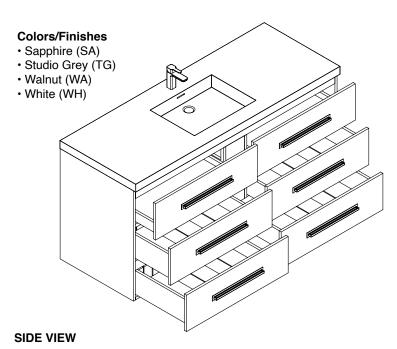
- · Wall hung vanity
- Bathroom Furniture grade plywood layered with solid wood veneer protected by polyurethane or finished with premium polyurethane solid color paints
- · Matching finish inside out
- Three fully adjustable drawers with full-extension soft-close European hardware.
- · Middle and Bottom drawers include adjustable tempered glass dividers
- Handle finish options: polished chrome (PC), brushed nickel (BN), polished nickel (PN), matte black (MB) and satin brass (SB)

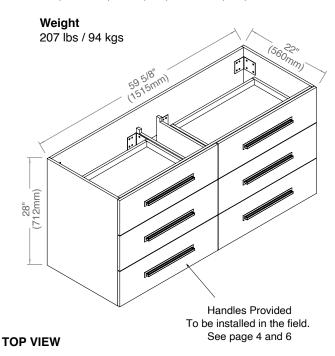
### Top/Basin options

- White , Soft Grey or White Carrara Quartzstone<sup>™</sup> top & white under mount ceramic basin
- · Glossy White X-Stone top/basin
- Ceramic basin
- · Tempered glass top/basin
- · Glossy or Matte White X-Stone flat countertop

### **Package Dimensions**

62"(1275mm) x 25"(635) x 31-5/8"(803)





5 7/8" (150mm) Sink Clearance 9 7/8' Height (250mm) \_ 25 7/8" (655.5mm) \_ Sink Clearance Width \_ 25 7/8" (655.5mm) \_ Sink Clearance Width 28 (712mm) 6 11 5/8" (152mm) (296mm) 20" (506mm) 5 1/2' (560mm) 17 3/8 40mm 5 7/8' (152mm) (150mm) 14" 14" (355mm) \_\_ . . . \_\_ (355mm)

For clarification, please contact Madeli Customer Care at (800) 819-6988 Ext.1 or service@madeli.com
All dimensions are approximate and subject to standard tolerance. Specifications subject to change without prior notice.



# Epic/Icon - 60"/72" - Double Bowl

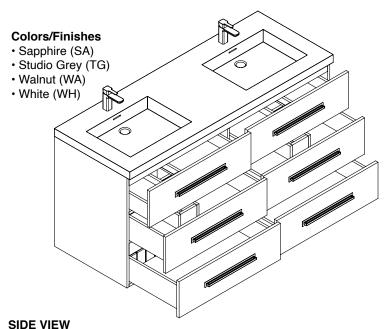
### **Cabinet Specifications**

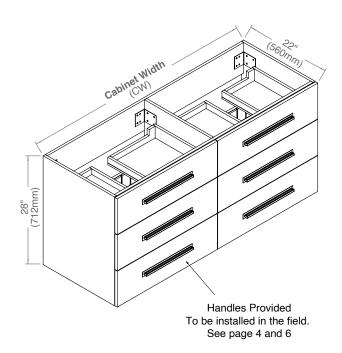
### **Features**

- · Wall hung vanity
- Bathroom Furniture grade plywood layered with solid wood veneer protected by polyurethane or finished with premium polyurethane solid color paints
- · Matching finish inside out
- Three fully adjustable drawers with full-extension soft-close European hardware.
- · Middle and Bottom drawers include adjustable tempered glass dividers
- Handle finish options: polished chrome (PC), brushed nickel (BN), polished nickel (PN), matte black (MB) and satin brass (SB)

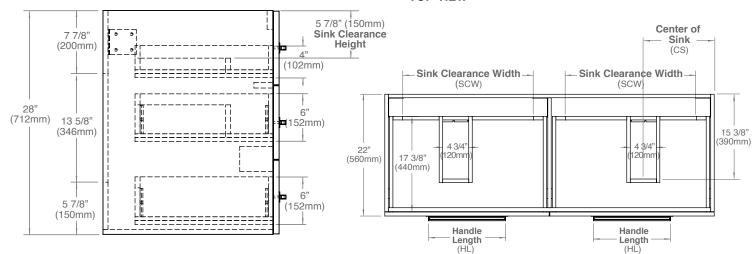
### Top/Basin options

- White , Soft Grey or White Carrara Quartzstone<sup>™</sup> top & white under mount ceramic basin
- · Glossy White X-Stone top/basin
- Ceramic basin
- · Tempered glass top/basin
- · Glossy or Matte White X-Stone flat countertop





### **TOP VIEW**



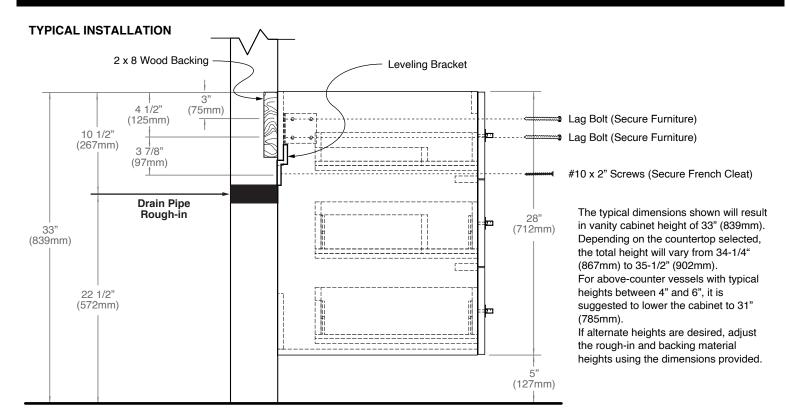
MODEL	CW	SCW	CS	HL	Package Dimensions	Weight
B820/B830-60D-00X-XX	59 5/8" (1515mm)	23 5/8" (602mm)	12 7/8" (326mm)	14" (355mm)	62"(1575)x25"(635)x31-5/8"(803)	207 lbs / 94 Kgs
B820/B830-72D-00X-XX	71 5/8" (1820mm)	29 5/8" (754mm)	14 3/8" (365mm)	16" (406mm)	74"(1880)x25"(635)x31-5/8"(803)	233 lbs / 106 Kgs

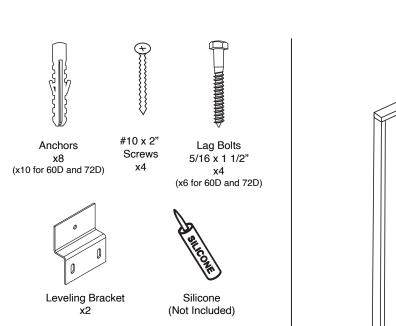
For clarification, please contact Madeli Customer Care at (800) 819-6988 Ext.1 or service@madeli.com
All dimensions are approximate and subject to standard tolerance. Specifications subject to change without prior notice.

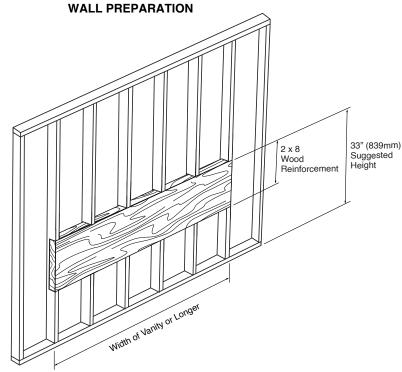


**ACCESSORIES FOR INSTALLATION** 

### **Installation Guide**





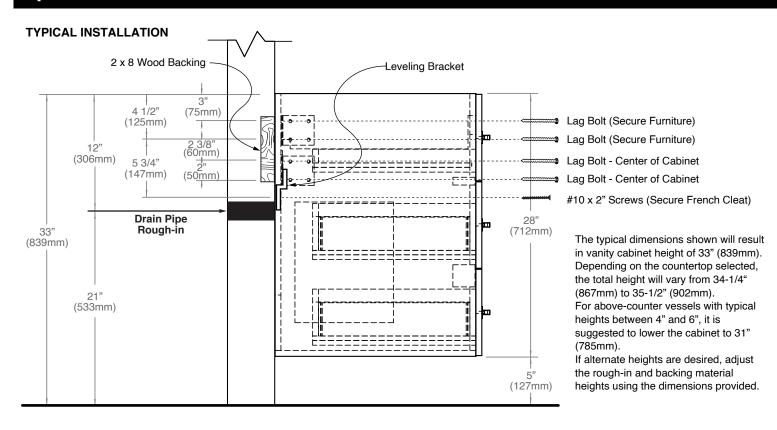


For clarification, please contact Madeli Customer Care at (800) 819-6988 Ext.1 or service@madeli.com
All dimensions are approximate and subject to standard tolerance. Specifications subject to change without prior notice.

06 I Page

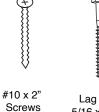


### **Installation Guide**





Anchors x10

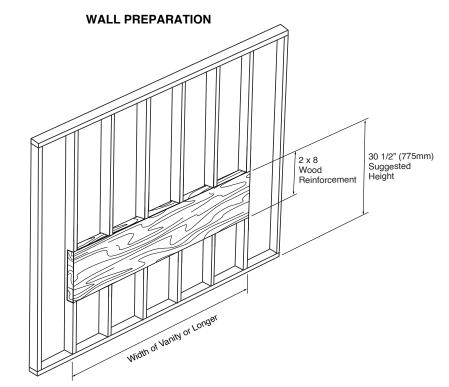








Silicone (Not Included)



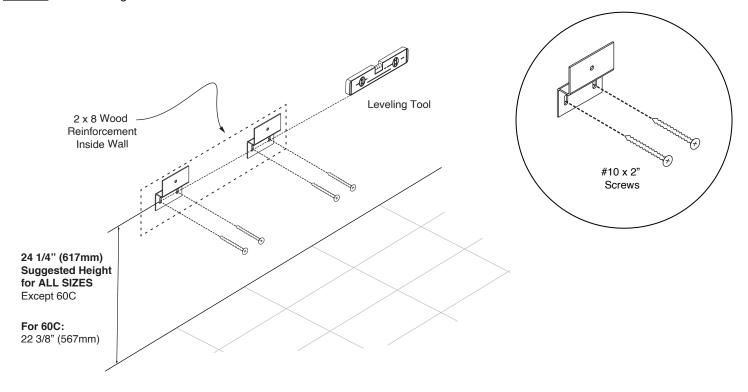
For clarification, please contact Madeli Customer Care at (800) 819-6988 Ext.1 or service@madeli.com
All dimensions are approximate and subject to standard tolerance. Specifications subject to change without prior notice.

07 I Page

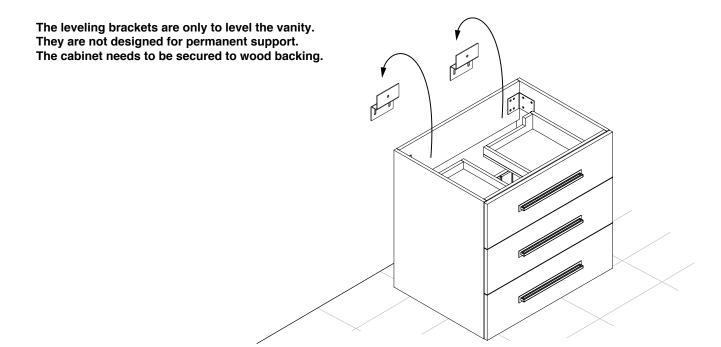


# **Installation Guide**

**STEP 1:** Install leveling brackets



STEP 2: Place vanity on leveling bracket.



For clarification, please contact Madeli Customer Care at (800) 819-6988 Ext.1 or service@madeli.com

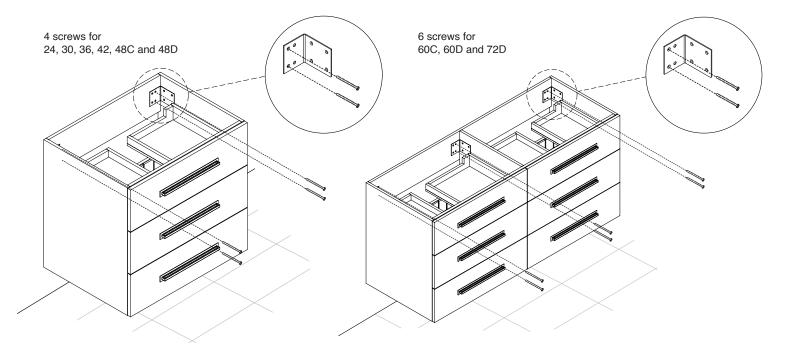
All dimensions are approximate and subject to standard tolerance. Specifications subject to change without prior notice.

08 I Page

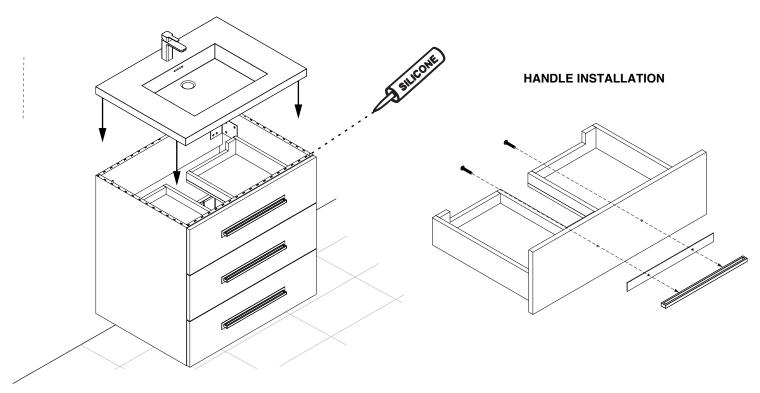


# **Installation Guide**

STEP 3: Secure vanity to wood reinforcement backing.



STEP 4: Install countertop with silicone and handles as shown below.



For clarification, please contact Madeli Customer Care at (800) 819-6988 Ext.1 or service@madeli.com

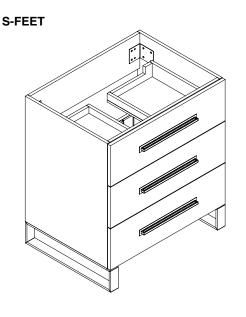
All dimensions are approximate and subject to standard tolerance. Specifications subject to change without prior notice.

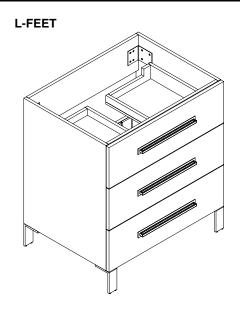
09 l Page

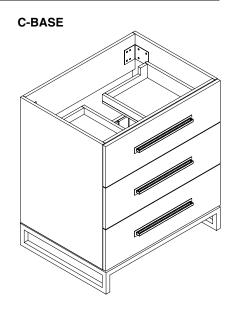


### Icon - FREE STANDING VANITY

# **Feet/Base Installation**





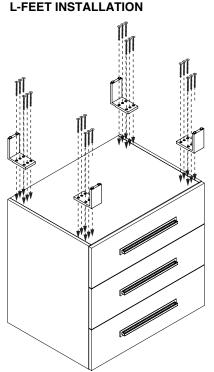


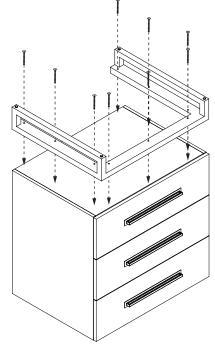
### **FEET/BASE INSTALLATION**

S-FEET INSTALLATION

- 1. Flip cabinet in the upside down position.
- 2. Mark screw locations using legs/base as template.
- 3. Pre-drill holes with 5/64", 3/32" or 7/64" drill bit about 1/2" deep.
- 4. Using provided screws, fix legs/base to cabinet as shown below. If using a regular battery drill, set clutch to minimum and increase setting as needed.

DO NOT OVER TIGHTEN THE SCREWS. DOING SO WILL SPLIT THE WOOD SIDE PANEL.





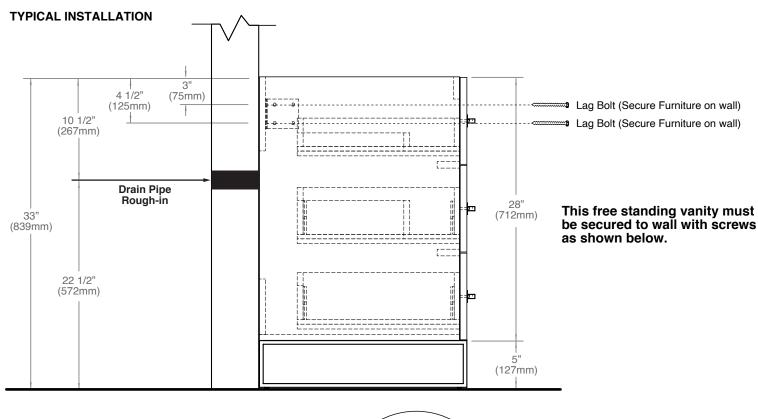
**C-BASE INSTALLATION** 

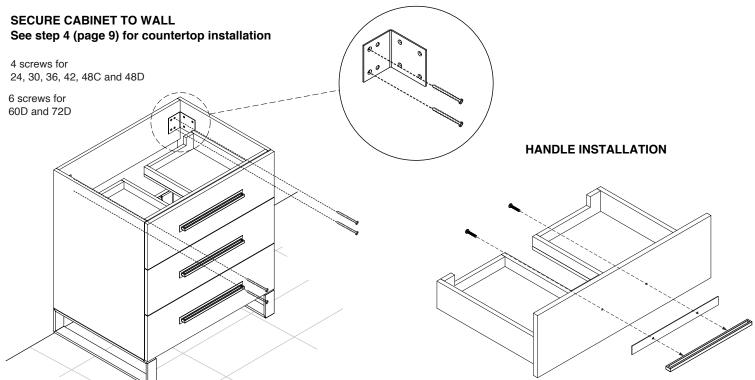
For clarification, please contact Madeli Customer Care at (800) 819-6988 Ext.1 or service@madeli.com All dimensions are approximate and subject to standard tolerance. Specifications subject to change without prior notice. 10 l Page



### Icon - FREE STANDING VANITY

# **Feet/Base Installation**



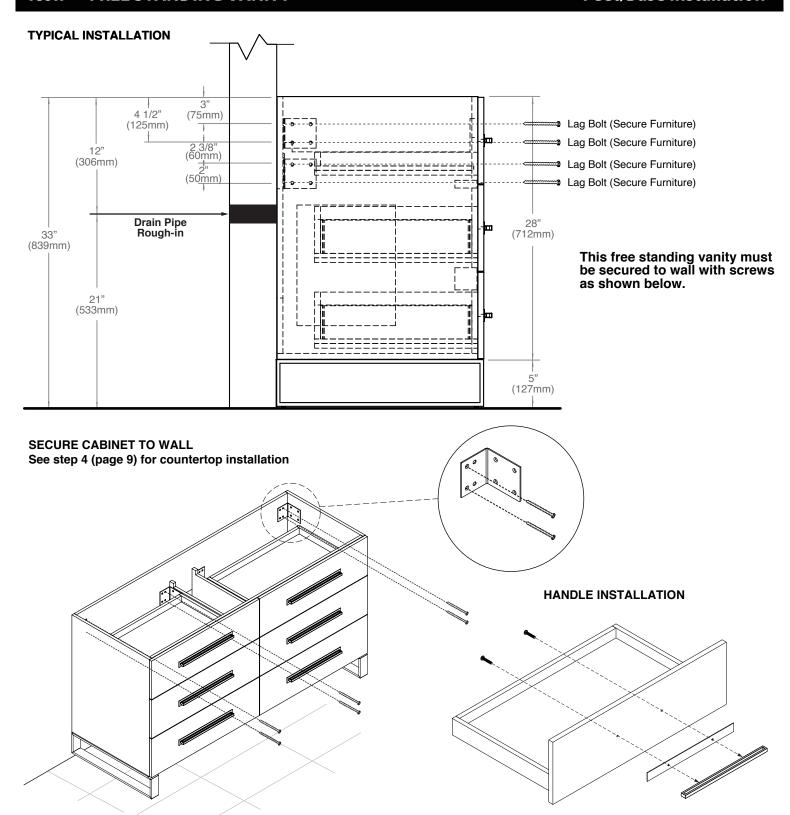


For clarification, please contact Madeli Customer Care at (800) 819-6988 Ext.1 or service@madeli.com
All dimensions are approximate and subject to standard tolerance. Specifications subject to change without prior notice.



### Icon - FREE STANDING VANITY

# **Feet/Base Installation**



For clarification, please contact Madeli Customer Care at (800) 819-6988 Ext.1 or service@madeli.com

All dimensions are approximate and subject to standard tolerance. Specifications subject to change without prior notice.