

## Specification & Installation Guide

**Top/Basin options** 

**Package Dimension** 37" x 21" x 20"

Ceramic basin

**Gross Weight** 

63 lbs / 28.64 kgs

• Glossy White X-Stone top/basin

#### **Features**

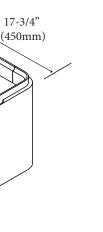
- Wall hung 36" vanity: 16-15/16"(430mm)H x 17-3/4"(450mm)D x 34-5/8" (880mm)W
- Furniture grade plywood layered with solid wood veneer and protected with several coats of polyurethane.
- Matching finish inside out
- •One fully adjustable drawer with full extension soft-close European hardware

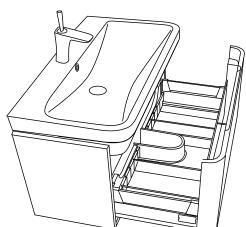
34-5/8" (880mm)

- •Four adjustable tempered glass dividers
- Interior magazine racks
- Glass side retainers

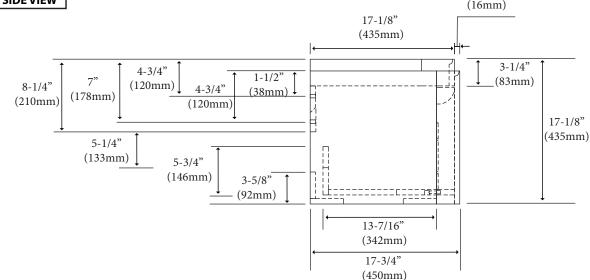
### **Colors/Finishes**

- · Ash Grey (AG)
- Glossy White (GW)
- · Walnut (WA)





# 17-1/8" (435mm) 5/8" **SIDE VIEW** (16mm) 17-1/8" (435mm)



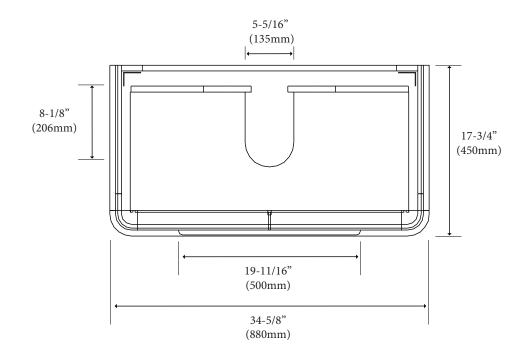
01 | Page

For clarification, please contact Madeli Customer Care at (800)-819-6988 or (305)-718-8817 Ext. 1

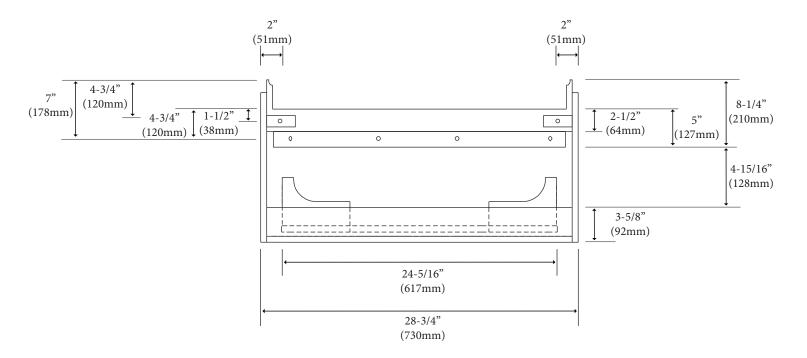


# Specification & Installation Guide

### **TOP VIEW**



### **BACK VIEW**

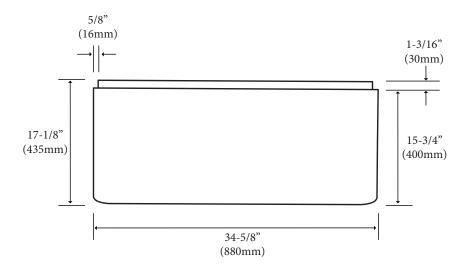


02 | Page



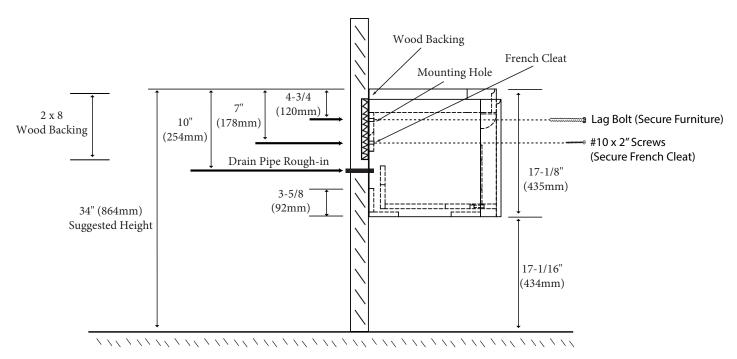
## Specification & Installation Guide

### FRONT VIEW



### **TYPICAL INSTALLATION**

The typical dimensions shown will result in vanity cabinet height of 34" (864mm). Depending on the countertop selected, the total height will vary from 35-3/4" (908mm) to 36" (915mm). If alternate heights are desired, adjust the rough-in and backing material heights using the dimensions provided.



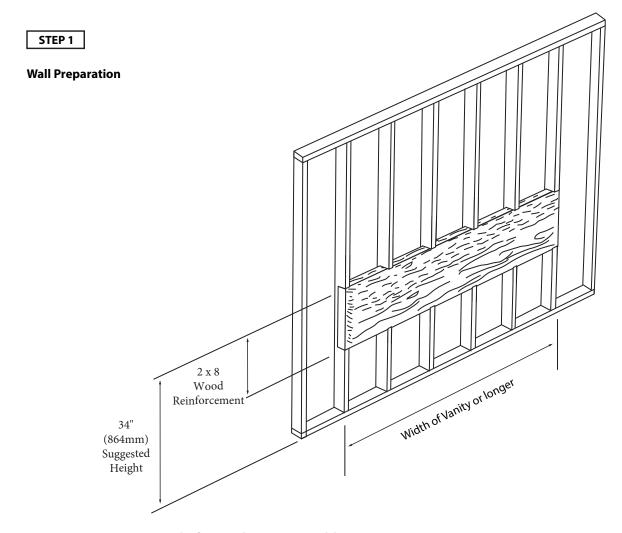
03 | Page



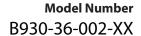
# Specification & Installation Guide

### **INSTALLATION INSTRUCTIONS**

Item	French Cleat	#10 x 2" Screws	Anchors	Screw	Silicone (not included)
Qty.	1	4	4	2	1
	0000	( <del>)</del>			SILICONE

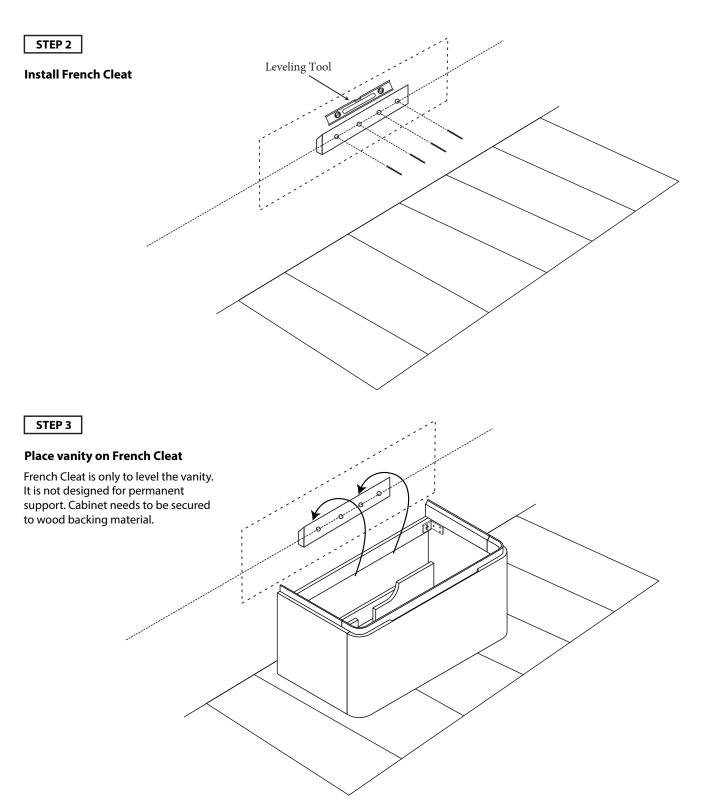


04 | Page

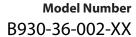




# Specification & Installation Guide



05 | Page



Screw



## Euro - 36"

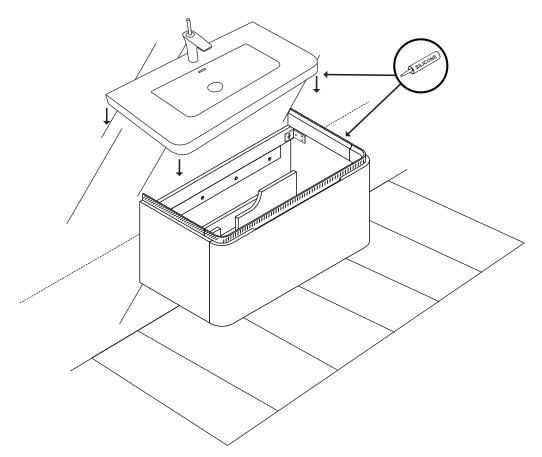
# Specification & Installation Guide

STEP 4

Secure vanity to wood reinforcement backing



**Install basin** with silicone



06 | Page