

Specification & Installation Guide

Features

- Wall mount 72D vanity: 28-1/2"(724mm)H x 22"(560mm)D x 71-5/8"(1820mm)W
- Furniture grade plywood layered with solid wood veneer and protected with several coats of polyurethane.
- · Matching finish inside out.
- Six drawers with full-extension soft-close hardware.
- All drawers with adjustable glass dividers.
- Handle/Inlay finish options: polished chrome (PC), brushed nickel (BN), polished nickel (PN), matte black (MB) and satin brass (SB)
- Cabinet furnished assembled.

Colors/Finishes

- Brandy (BR)
- Matte White (MW)
- Studio Grey (TG)

 71-5/8"
 (1820mm)

 28-1/2"
 (724mm)

Top/Basin options

- Glass countertop with above-counter ceramic basin.
- Glossy White X-Stone 2"H top/basin
- Glossy White X-Stone 4-1/2" H Trough sink
- X-Stone 3/4"H countertop no holes. To be field drilled.
- X-Stone 3/4"H countertop with above-counter ceramic basin
- Quartzstone 3"H countertop with undermount ceramic basin

Package Dimensions

76" x 26" x 36"

Weight

280 lbs/128 kgs.

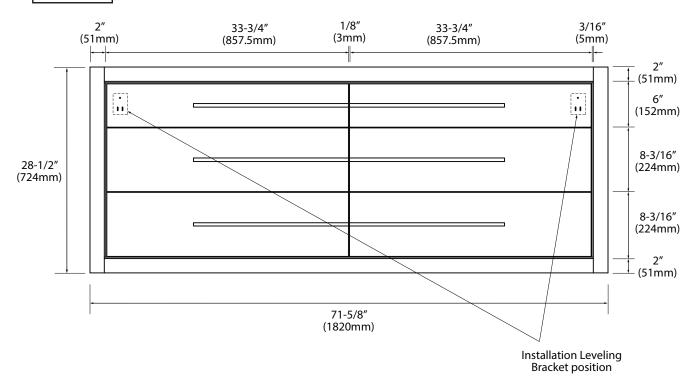


01 | Page

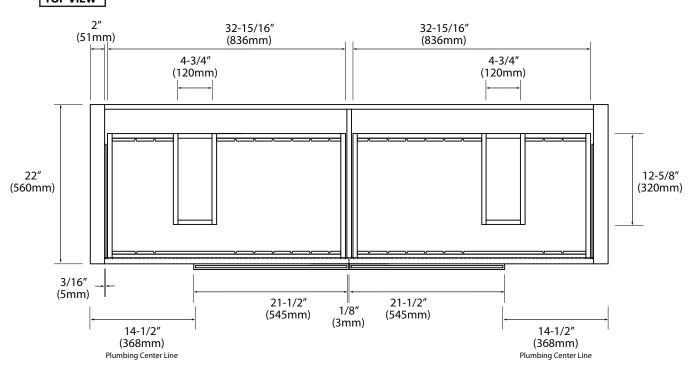


Specification & Installation Guide

FRONT VIEW



TOP VIEW

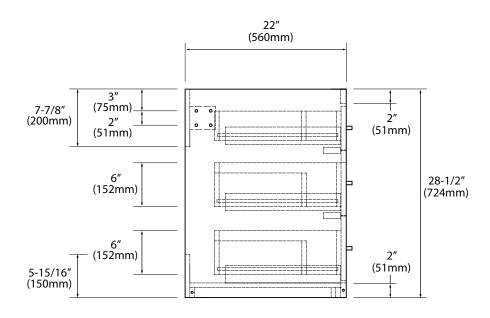


02 | Page



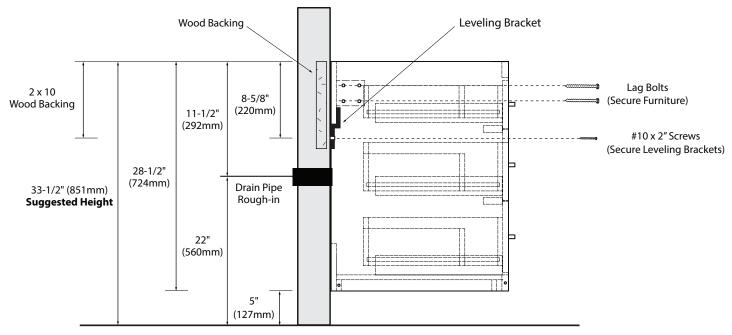
Specification & Installation Guide

SIDE VIEW



TYPICAL INSTALLATION

The typical dimensions shown will result in vanity cabinet height of 33-1/2" (851mm). Depending on the countertop selected, the total height will vary from 34-1/4" (870mm) to 38" (965mm). If an alternate height is desired, adjust the rough-in and backing material heights using the dimensions provided.



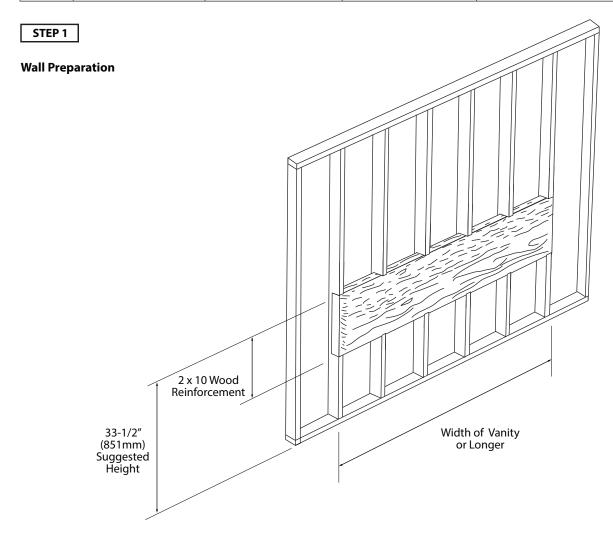
03 | Page



Specification & Installation Guide

INSTALLATION INSTRUCTIONS

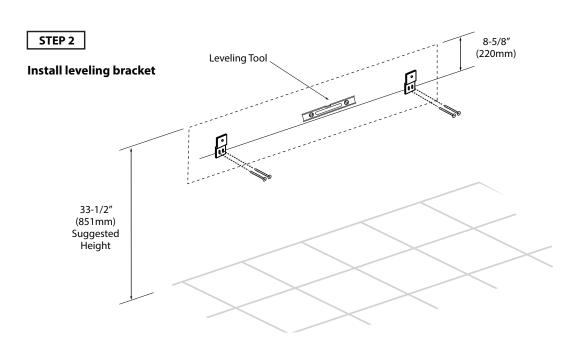
Item	Leveling Bracket	#10 x 2" Screws	Anchors	Lag Bolt 5/16 x 2-1/2"	Silicone (not included)
Qty.	2	4	8	8	1
		()			SILICONE

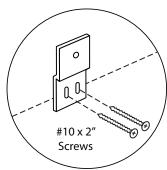


04 | Page



Specification & Installation Guide

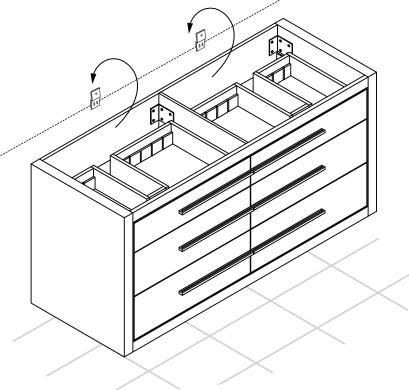




STEP 3

Place vanity on leveling bracket

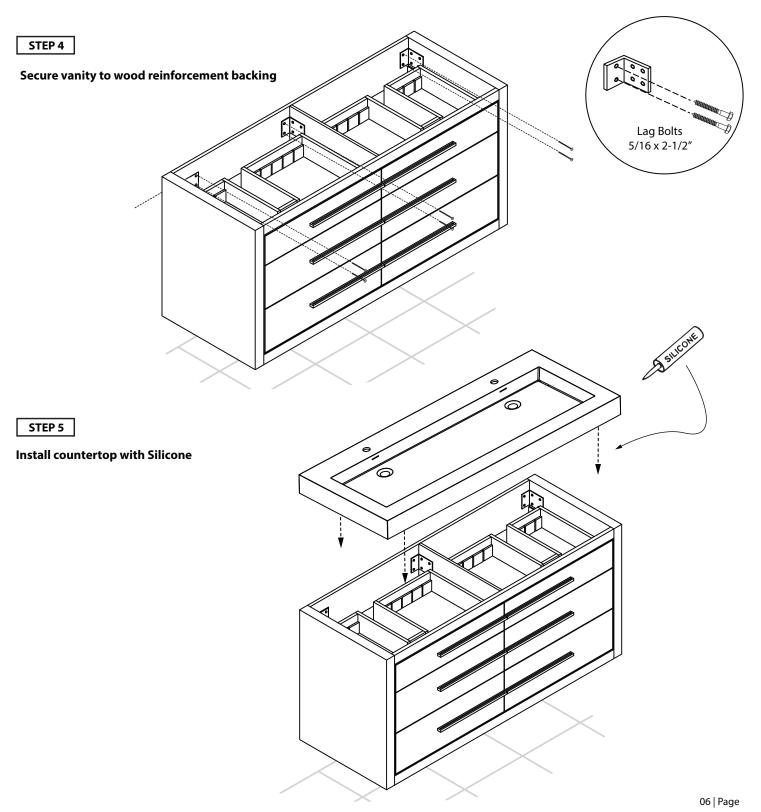
Leveling brackets are only to level the vanity. They are not designed for permanent support. Cabinet needs to be secured to wood backing material.



05 | Page



Specification & Installation Guide



For clarification, please contact Madeli Customer Care at (800)-819-6988 or (305)-718-8817 Ext. 1 or service@madeli.com All dimensions are approximate and subject to standard tolerance. Specifications subject to change without prior notice.

> Rev. 010119 All Rights Reserved - 2019