

### Model Number B710-60D-001-XX-XX

## Encore - 60D

#### Features

- Free Standing 60D vanity: 34" (864mm)H x 22"(560mm)D x 59-5/8" (1515mm)W
- Furniture grade plywood layered with solid wood veneer and protected with several coats of polyurethane.
- Matching finish inside out.
- Four doors with soft-close hardware.
- Two interior drawer with full-extension soft-close hardware.
- Three center drawers with full-extension soft-close hardware.
- 5" center-to-center pre-drilled holes for handles.
- Handles furnished separately for field installation.
- Handle finish options: polished chrome (PC), brushed nickel (BN), polished nickel (PN), matte black (MB) and satin brass (SB)

#### **Colors/Finishes**

- Brandy (BR)
- Matte White (MW)
- Studio Grey (TG)

## Specification & Installation Guide

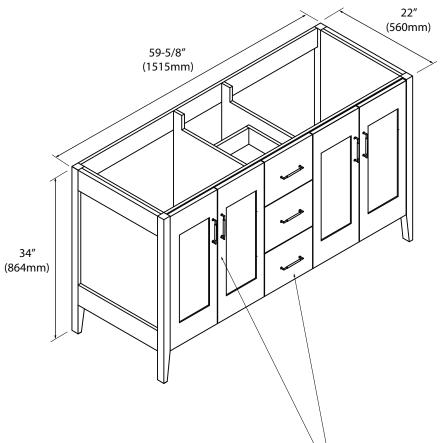
#### **Top/Basin options**

- Glossy White X-Stone 2"H top/basin
- Glossy White X-Stone 4-1/2" H Trough sink
- Quartzstone 3/4"H countertop with undermount ceramic basin
- Quartzstone 3"H countertop with undermount ceramic basin

Package Dimensions 64" x 26" x 36"

Weight 200 lbs/91 kgs.





01 | Page

For clarification, please contact Madeli Customer Care at (800)-819-6988 or (305)-718-8817 Ext. 1 or service@madeli.com All dimensions are approximate and subject to standard tolerance. Specifications subject to change without prior notice.

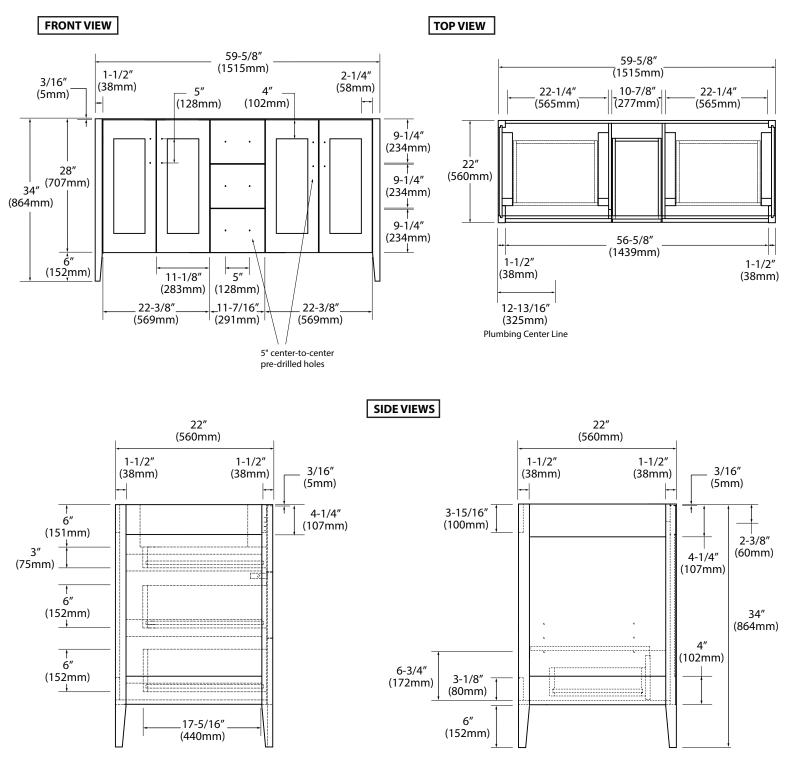
Handles furnished separately for field installation.

(5" center-to-center pre-drilled holes)



### Encore - 60D

# Specification & Installation Guide



02 | Page

For clarification, please contact Madeli Customer Care at (800)-819-6988 or (305)-718-8817 Ext. 1 or service@madeli.com All dimensions are approximate and subject to standard tolerance. Specifications subject to change without prior notice.

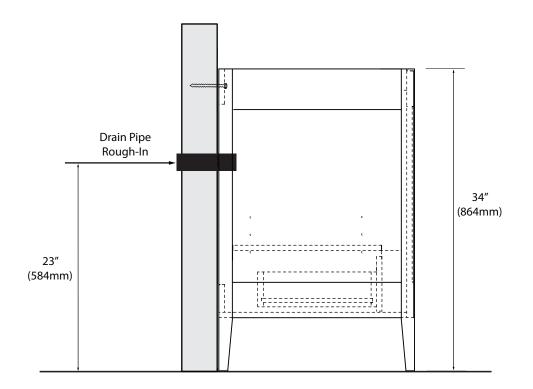


Model Number B710-60D-001-XX-XX

### Encore - 60D

# Specification & Installation Guide

**ROUGH-IN DIMENSIONS** 



For clarification, please contact Madeli Customer Care at (800)-819-6988 or (305)-718-8817 Ext. 1 or service@madeli.com All dimensions are approximate and subject to standard tolerance. Specifications subject to change without prior notice. 03 | Page



Model Number B710-60D-001-XX-XX

## Encore - 60D

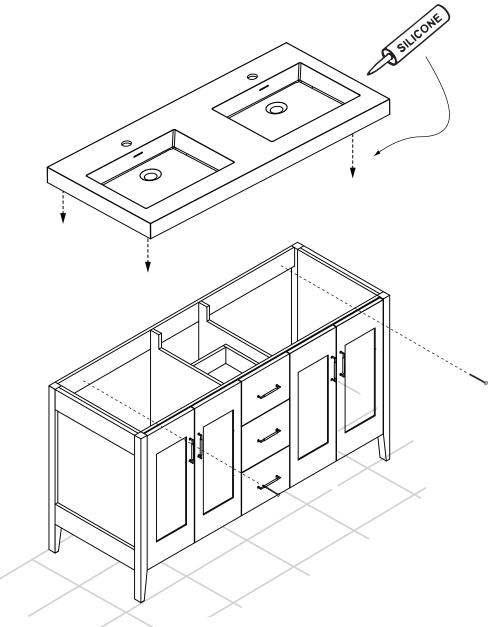
## Specification & Installation Guide

## **CABINET PLACEMENT & INSTALLATION** - SECURE CABINET TO WALL

1) Level cabinet in position

2) Secure cabinet with screws in drywall studs

3) Install countertop with silicone



For clarification, please contact Madeli Customer Care at (800)-819-6988 or (305)-718-8817 Ext. 1 or service@madeli.com All dimensions are approximate and subject to standard tolerance. Specifications subject to change without prior notice. 04 | Page