

## Encore - 20"

# Specification & Installation Guide

#### **Features**

- Free Standing 20" vanity: 34" (864mm)H x 22"(560mm)D x 19 11/16" (500mm)W
- Furniture grade plywood layered with solid wood veneer and protected with several coats of polyurethane.
- · Matching finish inside out.
- One door with soft-close hardware.
- One interior drawer with full-extension soft-close hardware.
- 5" center-to-center pre-drilled holes for handle.
- Handle furnished separately for field installation.
- Handle finish options: polished chrome (PC), brushed nickel (BN), polished nickel (PN), matte black (MB) and satin brass (SB)

### **Colors/Finishes**

- Brandy (BR)
- Matte White (MW)
- Sapphire (SA)
- Studio Grey (TG)

#### Top/Basin

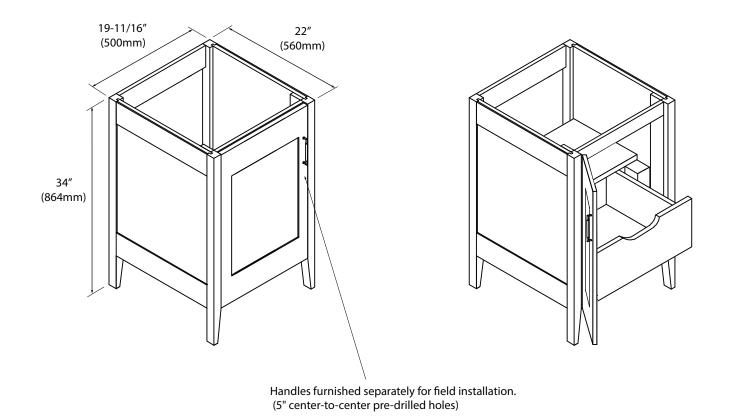
• Glossy White X-Stone 2"H top/basin

#### **Package Dimensions**

24" x 26" x 36"

#### Weight

80 lbs/36 kgs.



01 | Page

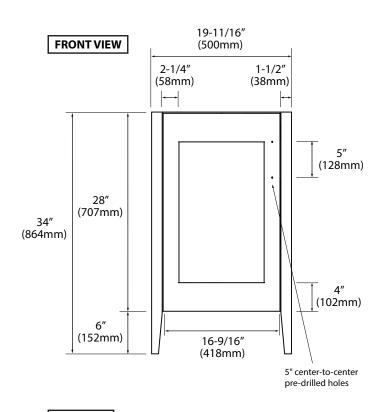
For clarification, please contact Madeli Customer Care at (800)-819-6988 or (305)-718-8817 Ext. 1 or service@madeli.com

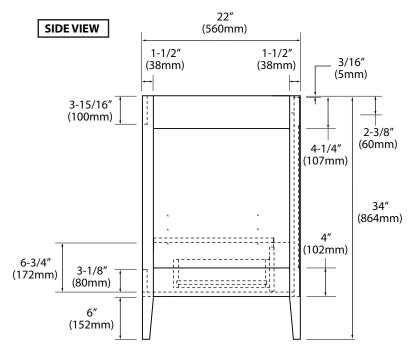
All dimensions are approximate and subject to standard tolerance. Specifications subject to change without prior notice.



## Encore - 20"

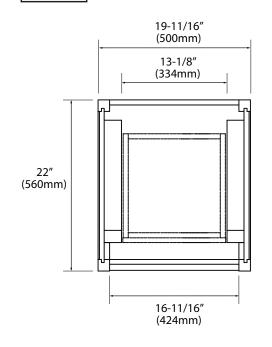
# Specification & Installation Guide

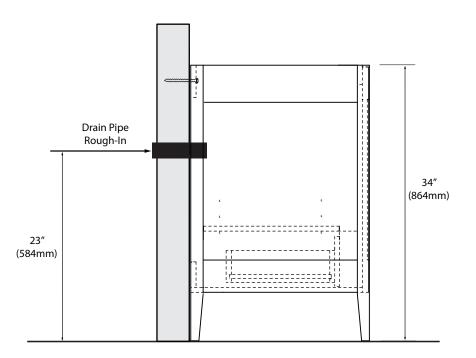




### **TOP VIEW**

## **ROUGH-IN DIMENSIONS**





02 | Page

For clarification, please contact Madeli Customer Care at (800)-819-6988 or (305)-718-8817 Ext. 1 or service@madeli.com All dimensions are approximate and subject to standard tolerance. Specifications subject to change without prior notice.

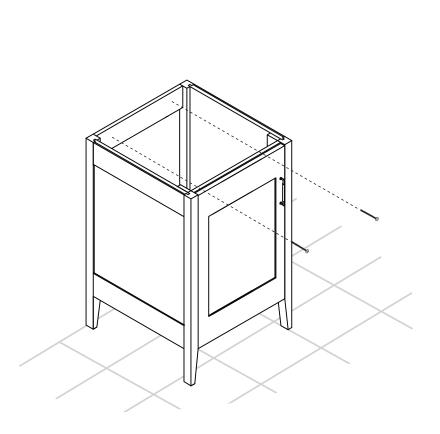


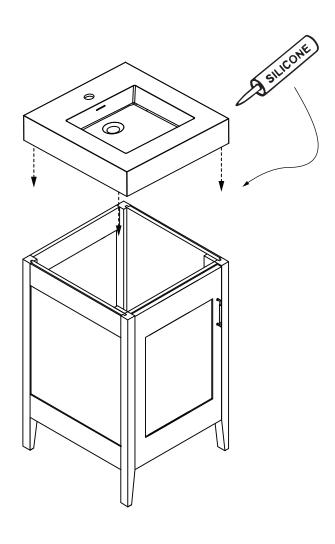
Encore - 20"

# Specification & Installation Guide

## CABINET PLACEMENT & INSTALLATION - SECURE CABINET TO WALL

- 1) Level cabinet in position
- 2) Secure cabinet with screws in drywall studs
- 3) Install countertop with silicone





03 | Page