

5-1/2"

(140mm)

Urban - 25"H x 12"W Frameless Medicine Cabinet Specification & Installation Guide

Features

•Wall hung 25"H x 12"W frameless medicine cabinet.

Package Dimension

11-13/16"

(300mm)

Gross Weight

20lbs/9.09kgs

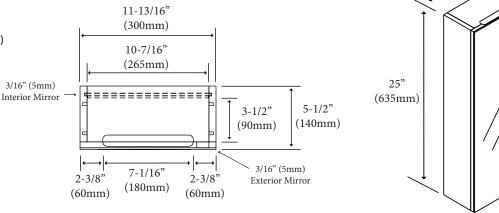
14" x 8" x 27"

•Exterior and Interior Mirrors

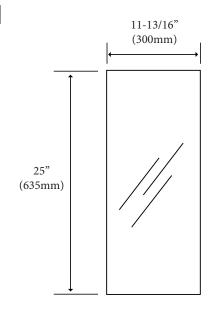
- •Cabinet size: 25"(635mm)H x 5-1/2"(140mm)D x 11-13/16"(300mm)W
- •Mirror size: : 25"(635mm)H x 11-13/16"(300mm)W
- Furniture grade plywood layered with solid wood veneer and protected with several coats of polyurethane.
- •Matching finish inside out
- •One soft-close door with adjustable European Hardware
- •Two adjustable glass shelves
- •Non-handed. Can be installed right or left hand

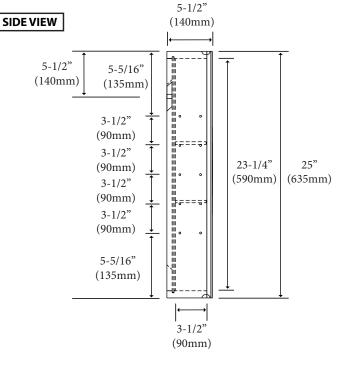
Colors/Finishes

- Ash Grey (AG)
- Glossy White (GW)
- Walnut (WA)









01 | Page

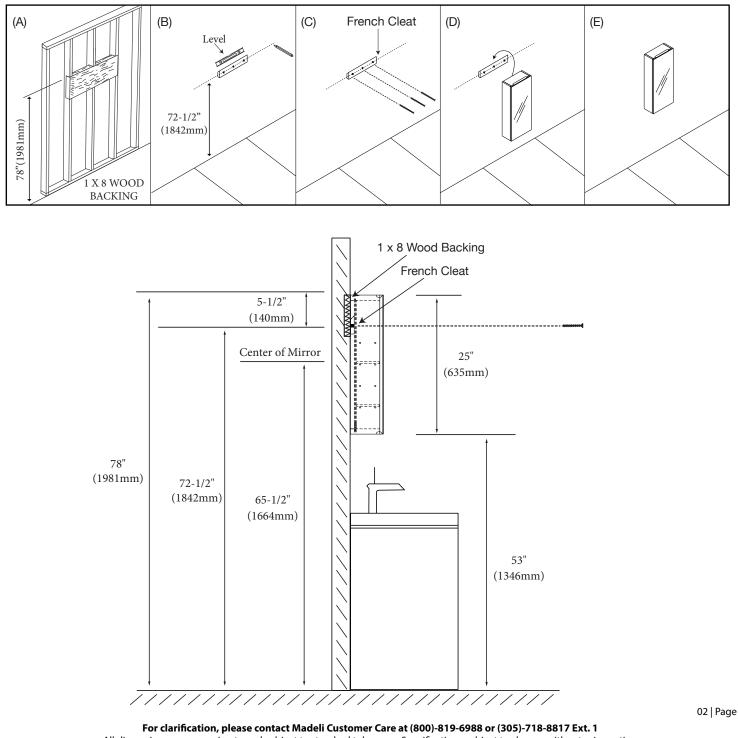
For clarification, please contact Madeli Customer Care at (800)-819-6988 or (305)-718-8817 Ext. 1 All dimensions are approximate and subject to standard tolerance. Specifications subject to change without prior notice.



Urban - 25"H x 12"W Frameless Medicine Cabinet Specification & Installation Guide

TYPICAL INSTALLATION

The typical dimensions shown reflect a medicine cabinet height of 78" (1981mm). If alternate heights are desired, adjust the height of the backing material and of the French Cleat.



All dimensions are approximate and subject to standard tolerance. Specifications subject to change without prior notice.