

Specification & Installation Guide

Features

- •Wall hung 20" vanity : 16-1/8"(410mm)H x 19-5/16"(490mm)D x 19-5/16" (490mm)W
- Furniture grade plywood layered with solid wood veneer and protected with several coats of polyurethane.
- Matching finish inside out
- •One soft-close door with European hardware
- Handle: Polished Chrome finish

Finishes

- · Ash Grey (AG)
- Glossy White (GW)
- Walnut (WA)

Top/Basin options

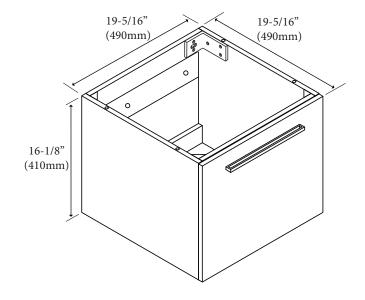
- Ceramic basin: CB-7120-WH
- X-Stone Basin: XTU-2015-20-100-WH

Package Dimension

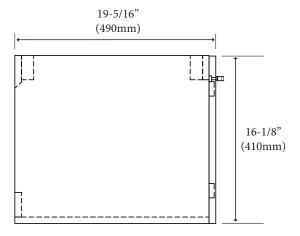
23" x 23" x 19"

Gross Weight

29 lbs / 13.18 kgs



SIDE VIEW

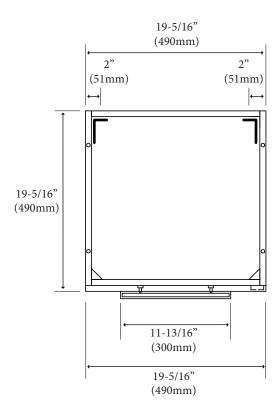


01 | Page

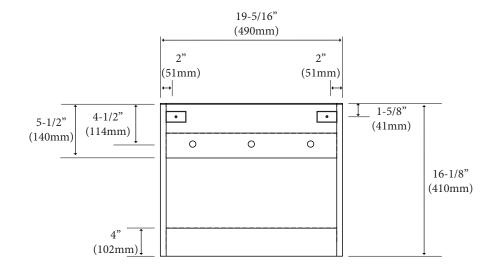


Specification & Installation Guide

TOP VIEW



BACK VIEW



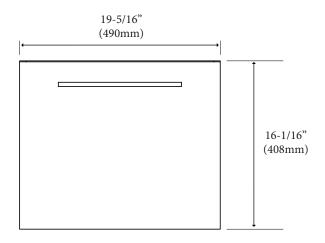
02 | Page

Rev. 090116



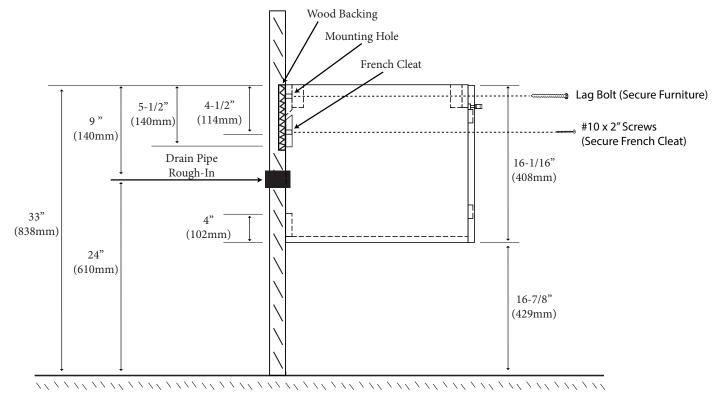
Specification & Installation Guide

FRONT VIEW



TYPICAL INSTALLATION

The typical dimensions shown will result in vanity cabinet height of 34" (864mm). Depending on the countertop selected, the total height will vary from 35" (889mm) to 36-1/8" (918mm). If alternate heights are desired, adjust the rough-in and backing material heights using the dimensions provided.



03 | Page

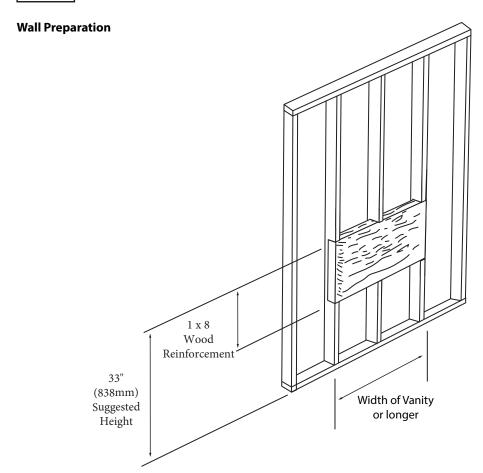


Specification & Installation Guide

INSTALLATION INSTRUCTIONS

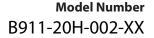
Item	French Cleat	#10 x 2" Screws	Anchors	Lag Bolt	Silicone (not included)
Qty.	1	3	3	3	1
	000000000000000000000000000000000000000	()			SILICONE

STEP 1



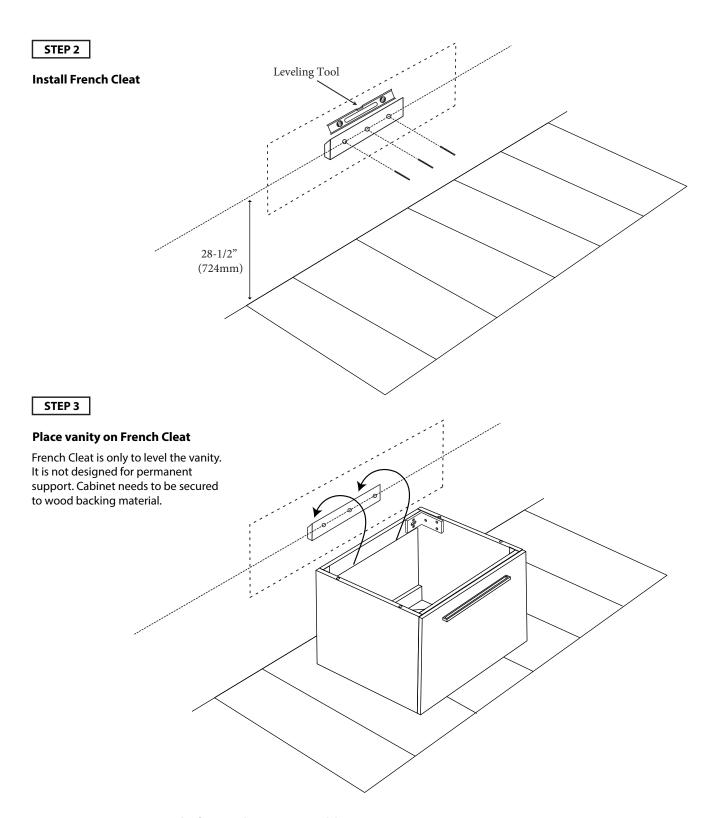
04 | Page

All Rights Reserved - 2014

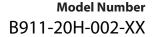




Specification & Installation Guide

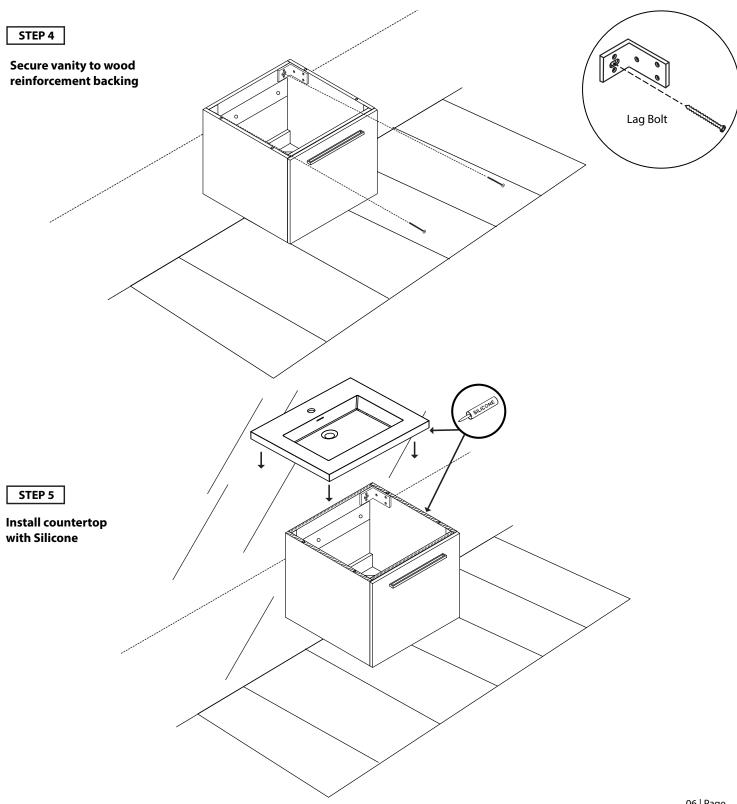


05 | Page





Specification & Installation Guide



06 | Page